


FEED FRONTS - 1 NOV/2022




FEATURES

- Quick & easy individual or group lock and release.
- Available in 8', 10' or 12'.
- · Counterweight system ensures swingers stay open when empty.
- · Strong, durable, hot dipped galvanized metal for extreme longevity.
- · Dual action swinger provides safe operation for cattle.
- · Completely customizable.

Save time and increase animal comfort when handling your cows, heifers and calves with Canarm AgSystems' Open Top Self Locking Feed Fronts. They ensure cow health & safety with individual panic release buttons on each headlock. Lock all your cows down at once or individually to easily identify and treat them in one location. Our unique counterweight system ensures your stalls stay open when empty.







CANARM LTD. - Corporate Office PO Box 367 2157 Parkedale Ave., Brockville, ON Canada K6V 5V6 Tel: (613) 342-5424 Fax: 1-800-263-4598

www.canarm.com Subject to Change without notice. Arthur Manufacturing Facility #7686 Concession 16, RR 4 Arthur, ON Canada N0G 1A0 Tel: (519) 848-3910 Fax: (519) 848-3948
 Montréal Warehouse

 2555 Rue Bernard Lefebvre

 Laval, PC

 Canada H7C 0A5

 Tel: (450) 655-2535 Fax: (450) 665-0910

CANARM LTD. - USA Warehouse 808 Commerce Park Drive Ogdensburg, New York, USA 13669 Tel: 1-800-267-4427 Fax: 1-800-263-4598

> agsales@canarm.ca Printed in Canada

FEED FRONTS



SELF LOCKING FEED FRONTS FOR CALVES

FEATURES

- · Quick & easy individual or group lock and release.
- Available in 8', 10' or 12'.
- Counterweight system ensures swingers stay open when empty.
- Strong, durable, hot dipped galvanized metal for extreme longevity.
- Dual action swinger provides safe operation for calves.
- Completely customizable.
- For calves up to 6 months old.

ANGLED FEED FRONT

CANARM[®]

FEATURES

- Designed to reduce feed wastage.
- In order to back out of the angled feed front, the cow must turn its head sideways, making it difficult for the animal to pull feed through the openings into the pen.
- Uprights are clamped, therefore the neck openings can be easily adjusted to the exact size required.
- Also available with welded uprights.
- Options available for all stages of development.





ADJUSTABLE RAIL BRACKET

FEATURES

- Cost efficient.
- Adjustable to meet the needs of your cows.
- Open concept for your cows.
- May be removed at a later date and self locking feed front installed on existing posts.



CANARM LTD. - Corporate Office PO Box 367 2157 Parkedale Ave., Brockville, ON Canada K6V 5V6 Tel: (613) 342-5424 Fax: 1-800-263-4598 Arthur Manufacturing Facility #7686 Concession 16, RR 4 Arthur, ON Canada N0G 1A0 Tel: (519) 848-3910 Fax: (519) 848-3948
 Montréal Warehouse

 2555 Rue Bernard Lefebvre

 Laval, PC

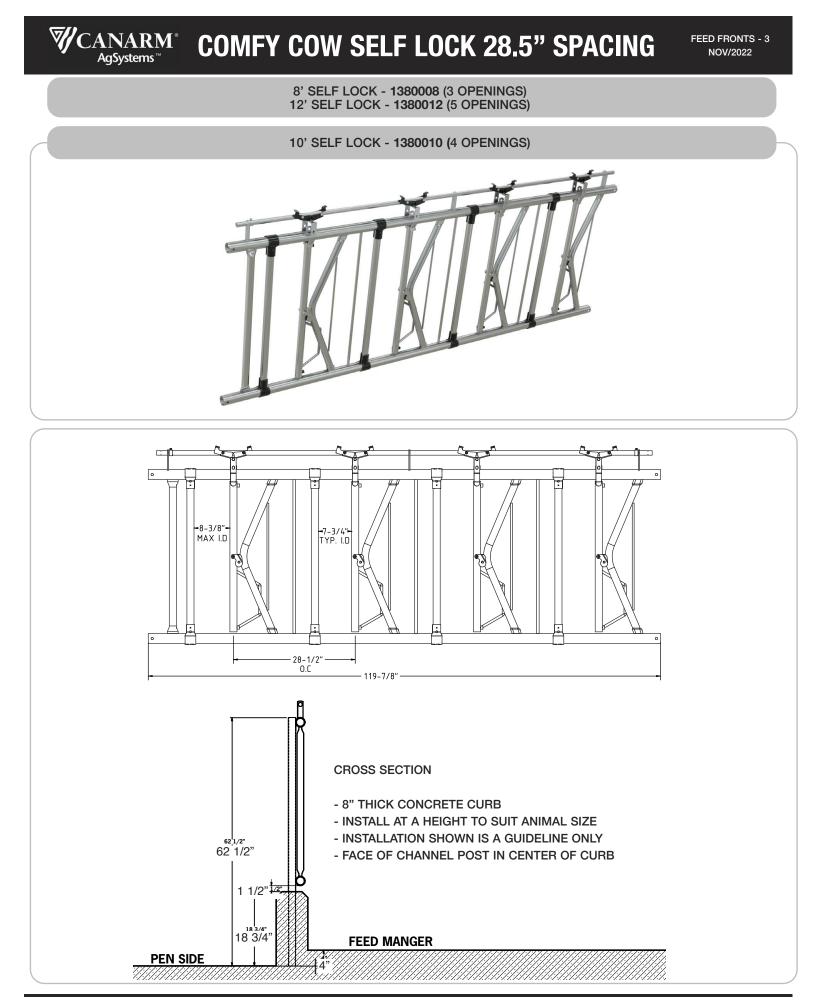
 Canada H7C 0A5

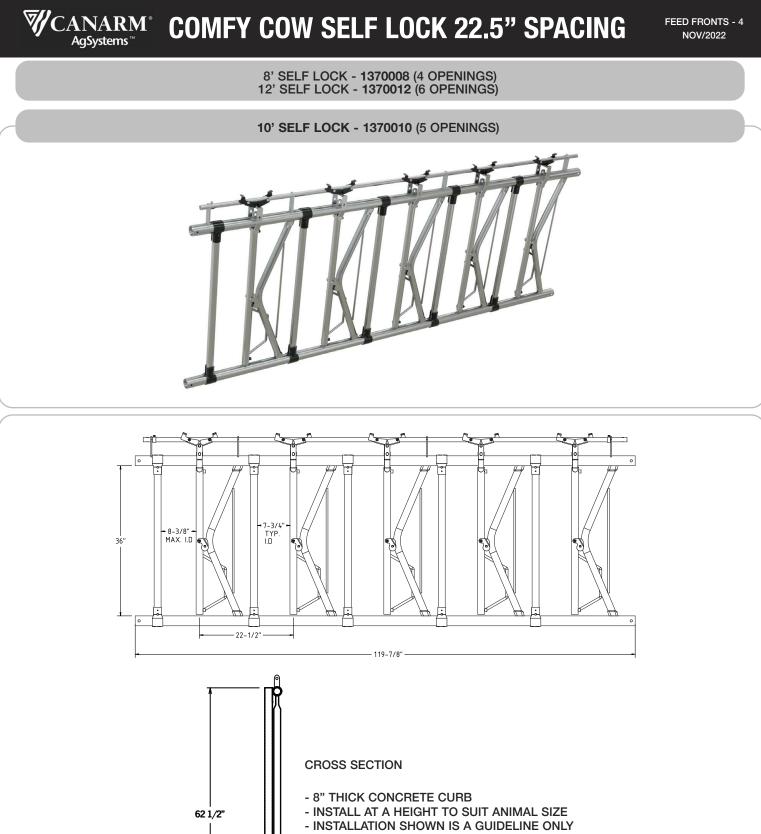
 Tel: (450) 655-2535 Fax: (450) 665-0910

CANARM LTD. - USA Warehouse 808 Commerce Park Drive Ogdensburg, New York, USA 13669 Tel: 1-800-267-4427 Fax: 1-800-263-4598

> agsales@canarm.ca Printed in Canada

www.canarm.com Subject to Change without notice.





- FACE OF CHANNEL POST IN CENTER OF CURB

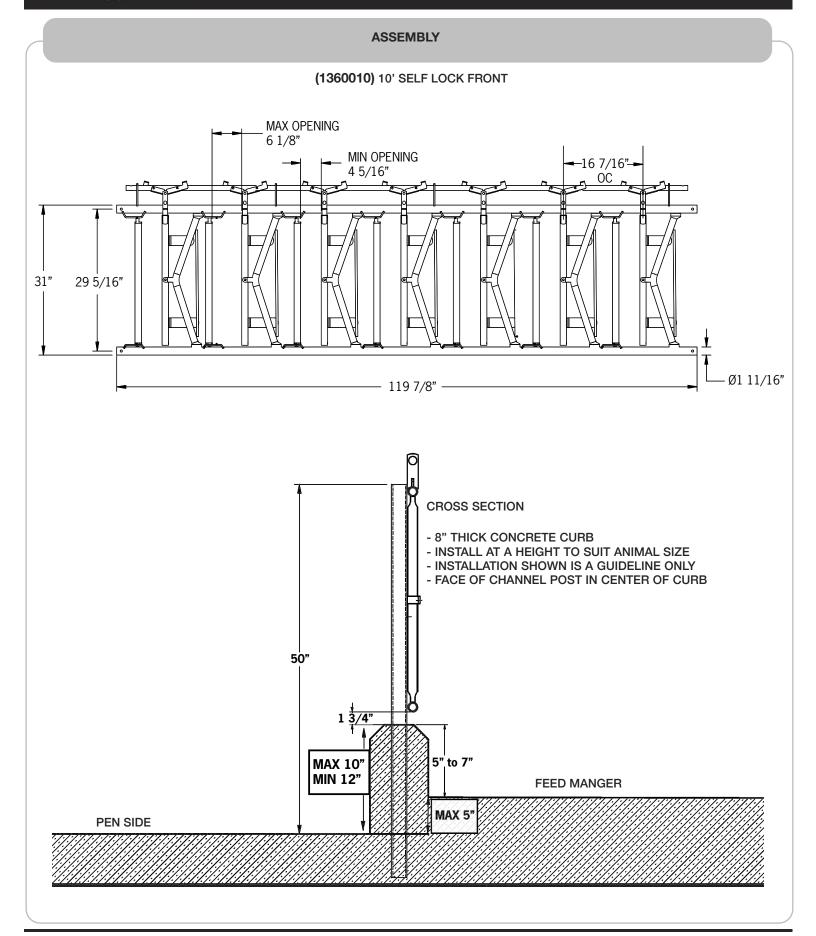
FEED MANGER

æ

PEN SIDE

1

18 3/4"



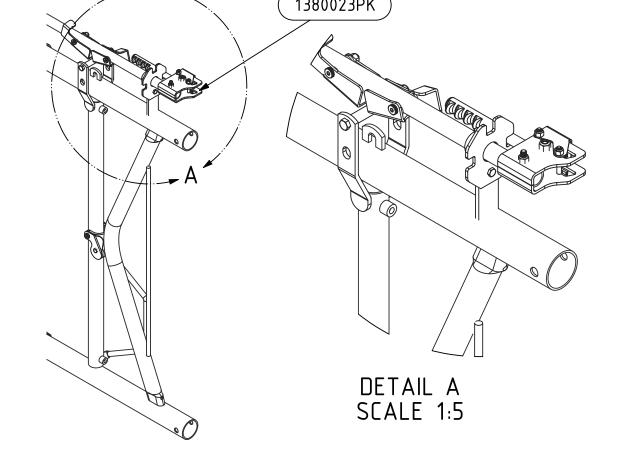


SELF LOCKING FEED FRONT HANDLE

FEED FRONTS - 6 NOV/2022

SELF LOCK HANDLE

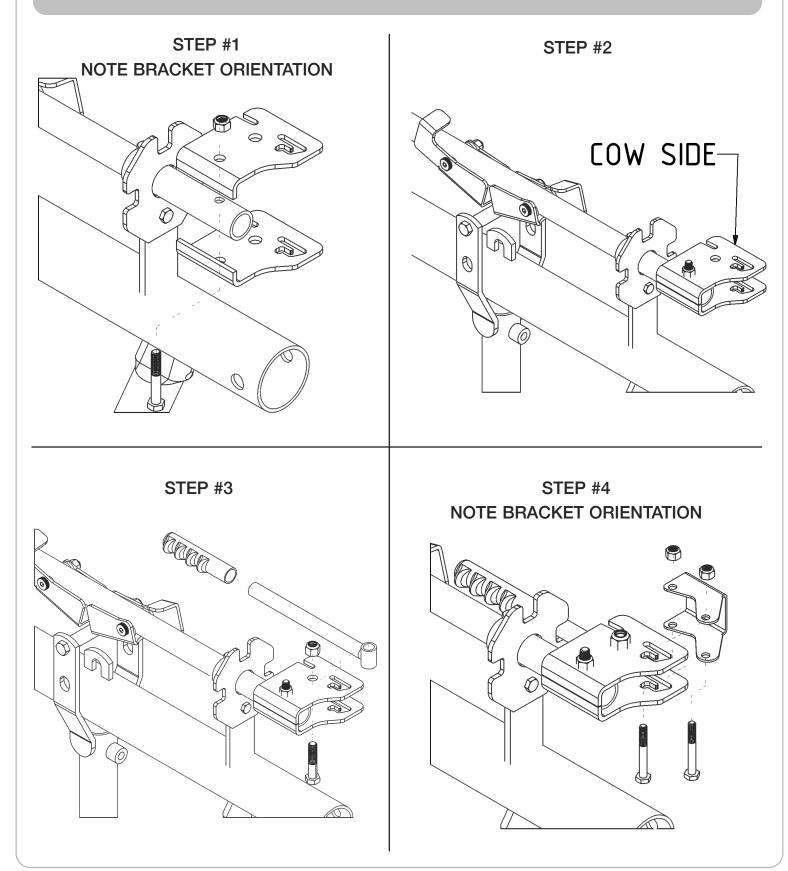






FEED FRONTS - 7 NOV/2022

INSTALLATION INSTRUCTIONS

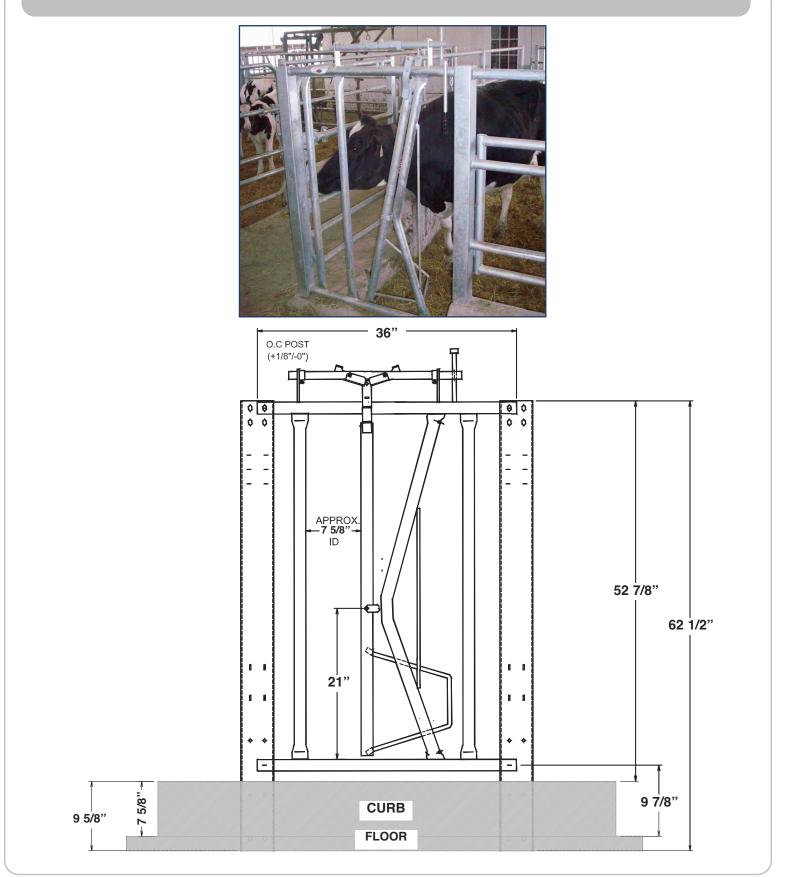




MATERNITY PEN

FEED FRONTS - 8 NOV/2022

1390030





ADJUSTABLE HEADRAIL BRACKET / SELF POST (23/8" PIPE)

FEED FRONTS - 9 SEPT/2022

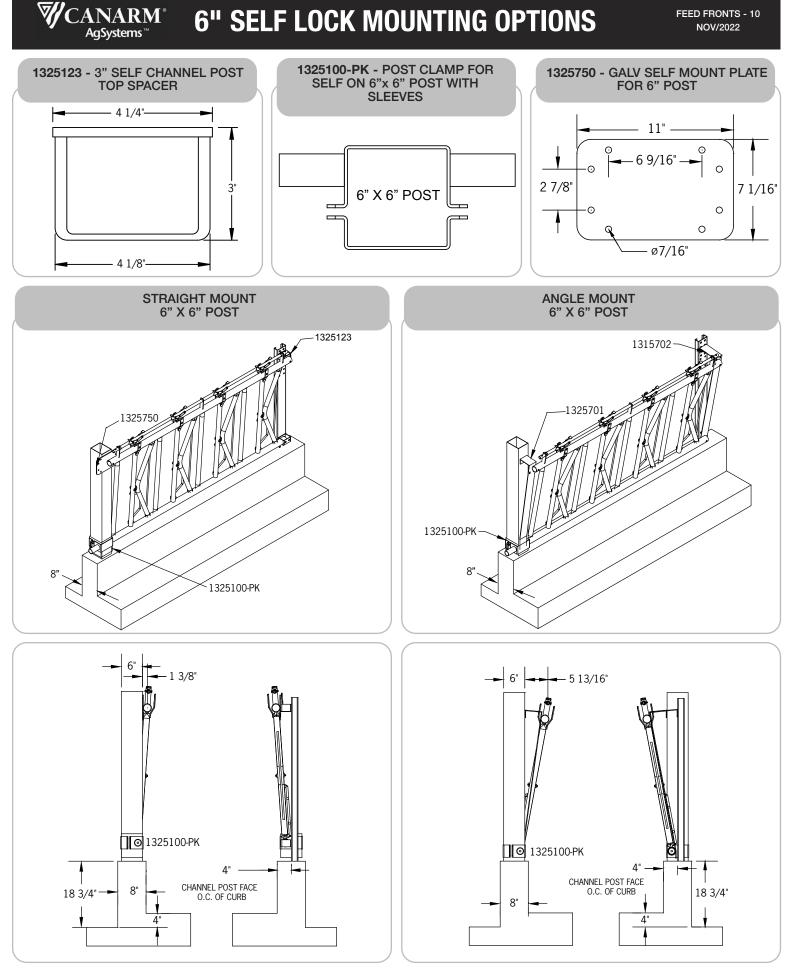
ASSEMBLY 3 1 30 1/4" HIGHEST POSITION 23 13/16" LOWEST POSITION С 14 3/4" 18 3/4" **MANGER SIDE** 0 PEN SIDE

ADJ RAIL BKT - 2 3/8"FL (BX/3) 1316706-3

ILLUS	DESCRIPTION	QTY/PKG
1	ADJ. RAIL BRACKET	3
2	520 WASHER	12
3	520 WASHER	12
4	BOL 1/2-1 HSS	6
5	NUT 1/2 FSS	6
6	520 U BOLT	6

6" SELF LOCK MOUNTING OPTIONS

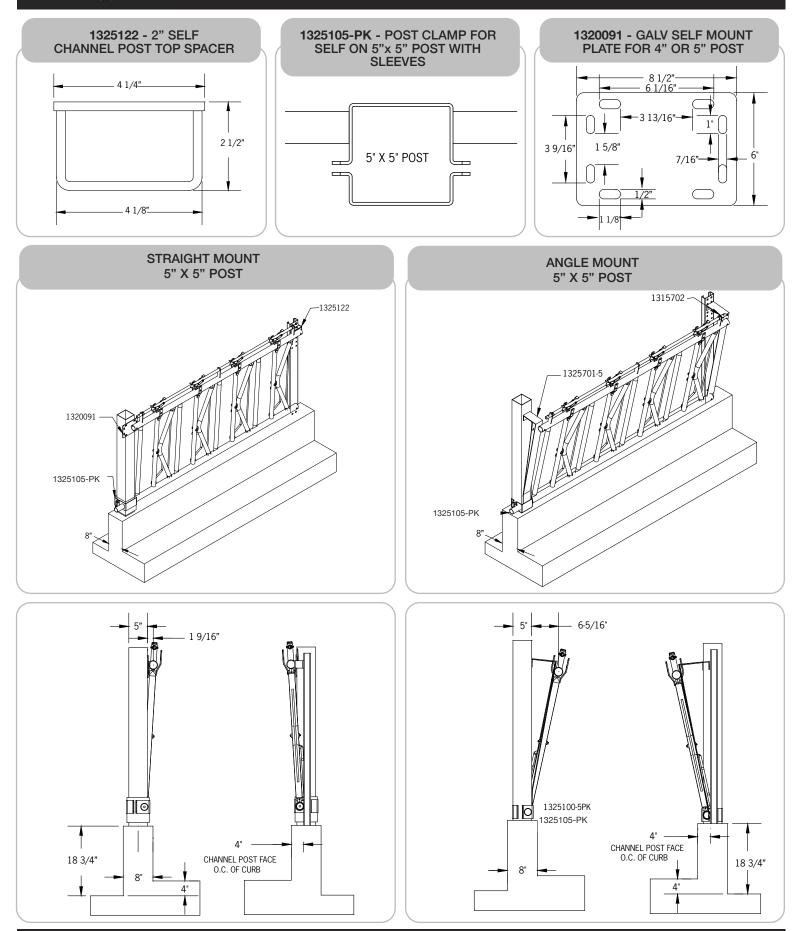
FEED FRONTS - 10 NOV/2022



 $\overline{\mathbb{V}}$

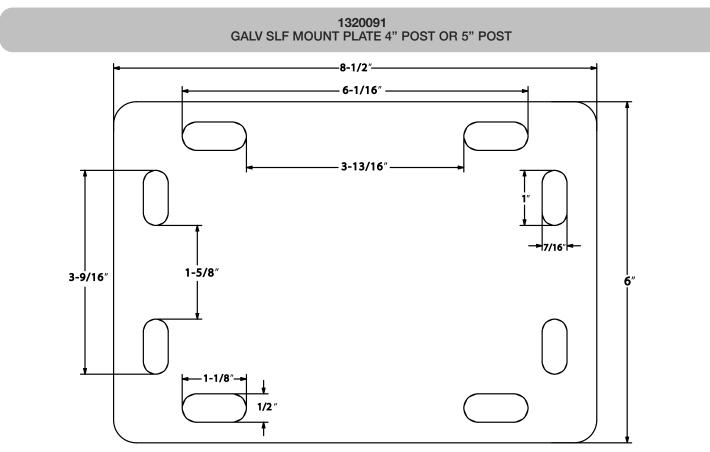
CANARM[®] 5" SELF LOCK MOUNTING OPTIONS

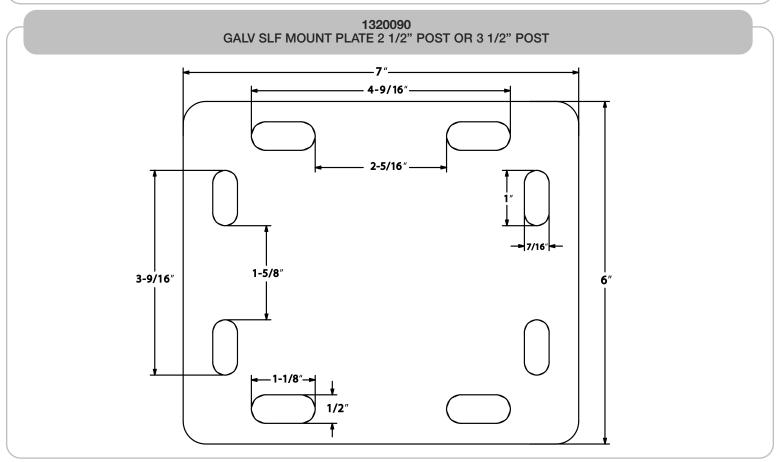
FEED FRONTS - 11 NOV/2022



 ∇





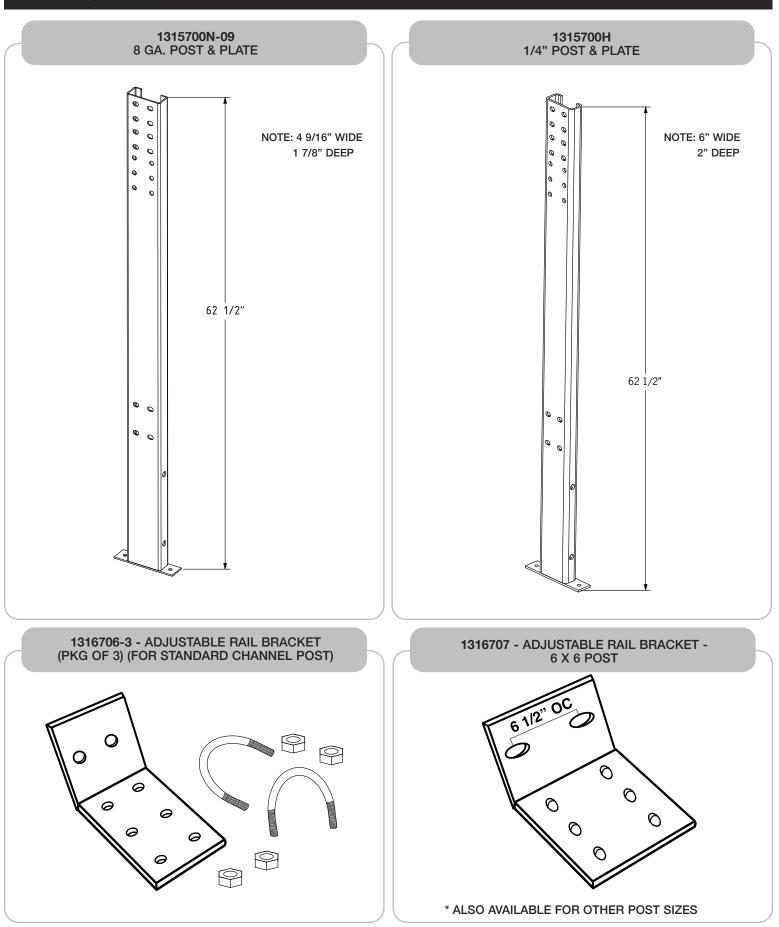


'CANARM°

AgSystems

CANARM[®] CHANNEL POSTS AND RAIL BRACKETS

FEED FRONTS - 13 NOV/2022





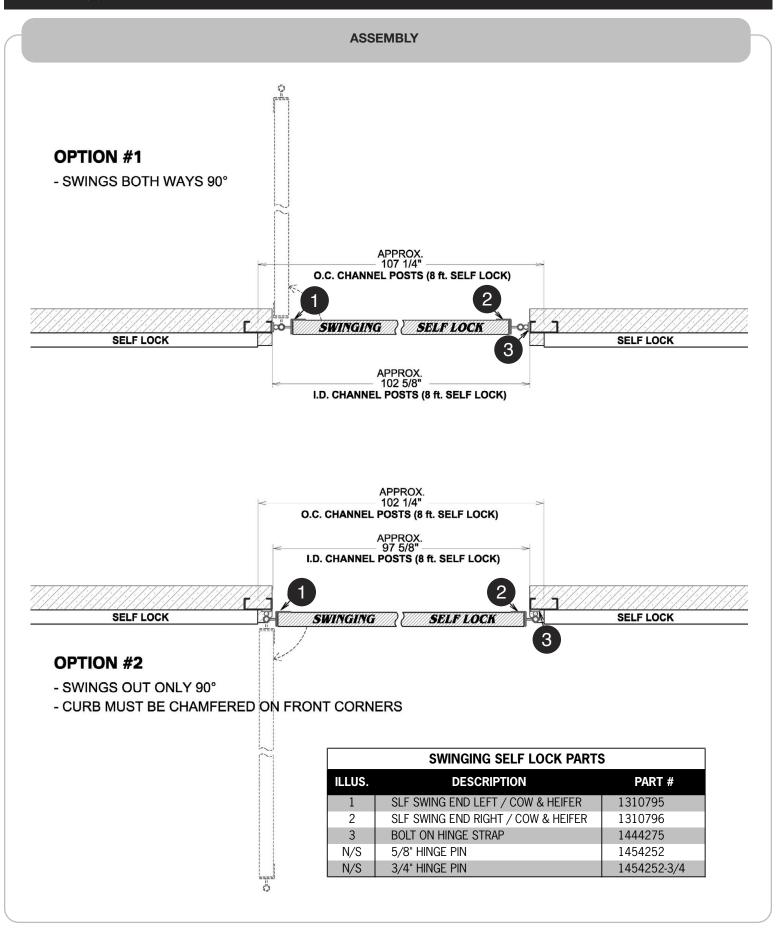
ANGLE MOUNTING BRACKET -SELF LOCK

ASSEMBLY 2 5 (NOT CALF (1315802) VISIBLE) QTY ILLUS. DESCRIPTION PART # S.L.F. CALF ANGLE MOUNT (BKT ONLY) 1315801 1 1 2 3/8" X 1" CAR, BOLT (not visible) BOL3/8-1C 2 3 3/8" NUT NUT3/8 2 7/16" WASHER 1 4 WAS7/16 2 5 SELF LOCK BOLTS, 3/8" X 3" HEX INCL. WITH S.L.F. SELF LOCK BOLTS, 3/8" X 2 1/2" HEX INCL. WITH S.L.F 6 COW & HEIFER (1315702) QTY ILLUS. DESCRIPTION PART # S.L.F. COW/HEIFER ANGLE MOUNT (BKT ONLY) 1315701 1 1 2 3/8" X 1" CAR, BOLT (not visible) BOL3/8-1C 2 3 3/8" NUT NUT3/8 2 7/16" WASHER WAS7/16 2 4 SELF LOCK BOLTS, 3/8" X 3" HEX INCL. WITH S.L.F. 5 3/8" X 3 1/2" HEX BOLT BOL3/8-3 1/2H 2 6 6 **CALL A CANARM AGSYSTEMS' CUSTOMER** SERVICE REPRESENTATIVE FOR MORE **MOUNTING OPTIONS.** 1) BOLT THE TOP OF THE BRACKET TO THE TOP OF THE POST WITH THE TWO 3/8" X 1" CAR. BOLTS INCLUDED WITH EACH BRACKET.

2) USE BOLT #6 TO FASTEN THE S.L.F. BOTTOM PIPE AND ANGLE MOUNT BRACKET TO THE CHANNEL POST.

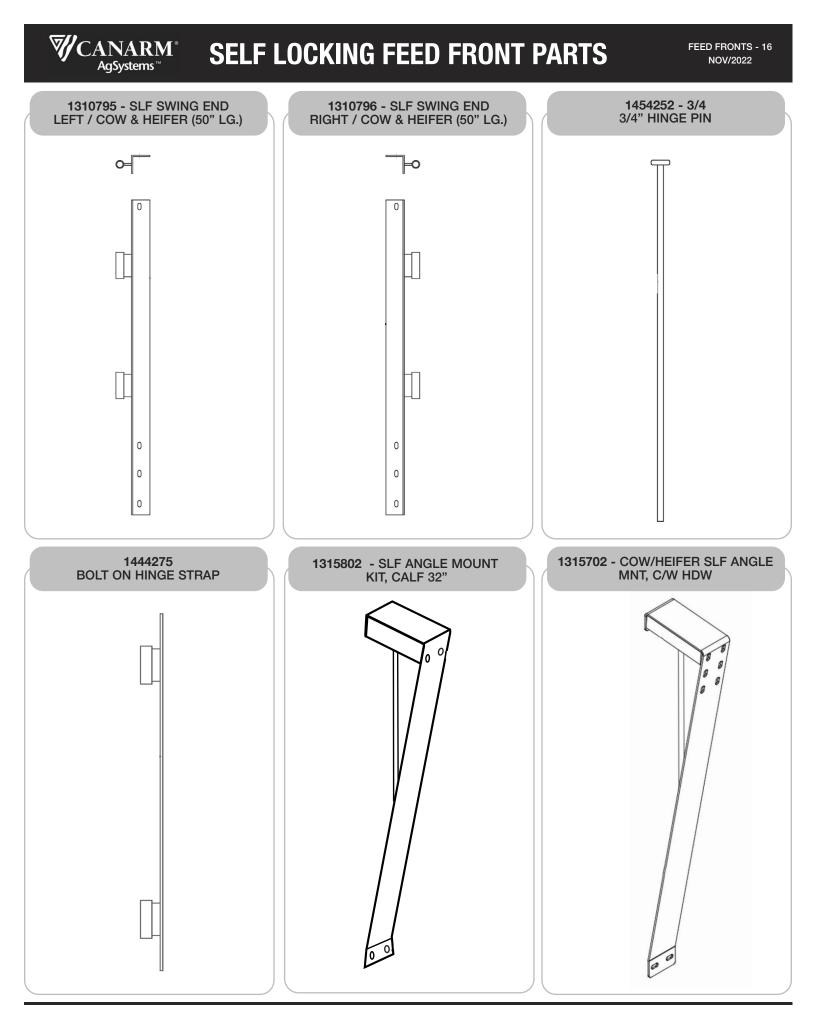
3) BOLT TOP RAIL OF SELF LOCK TO THE MOUNTING BRACKET WITH THE 3/8" X 3" HEX. BOLTS.





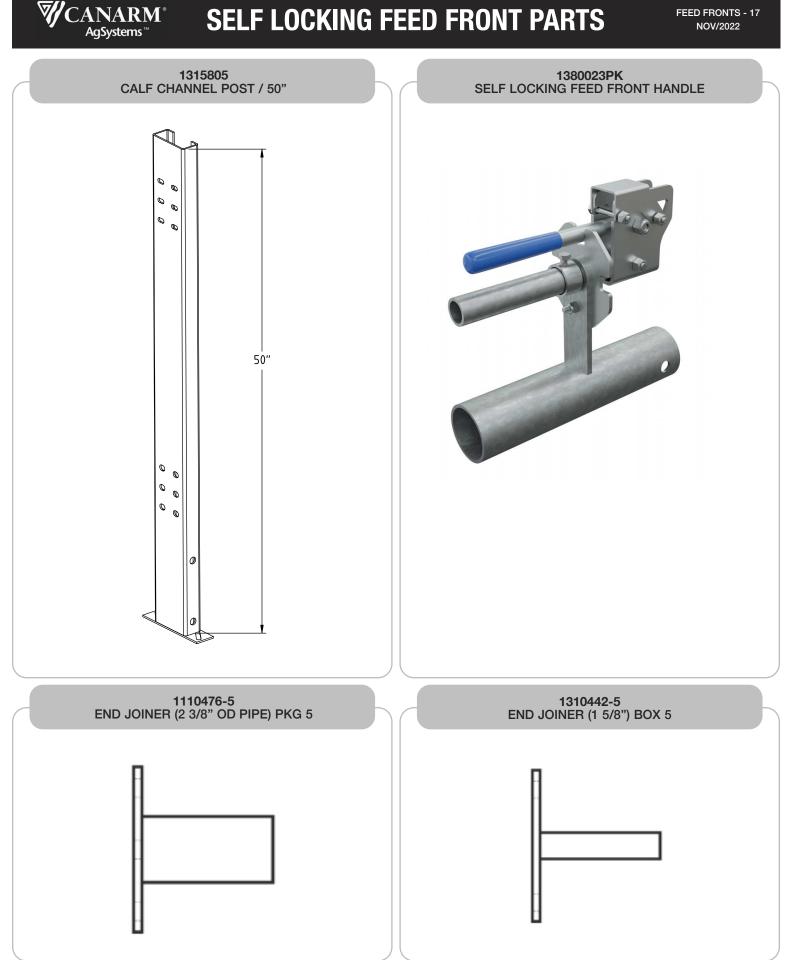
CANARM

AaSvstems



SELF LOCKING FEED FRONT PARTS

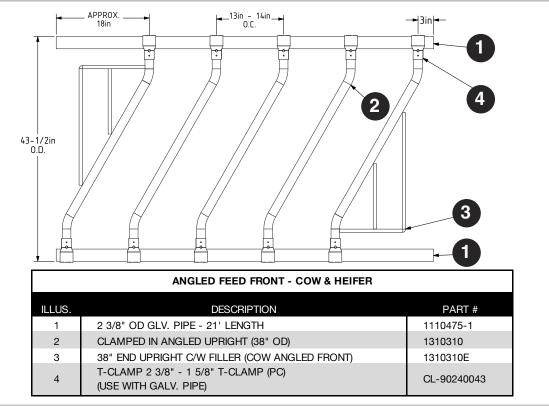
FEED FRONTS - 17 NOV/2022

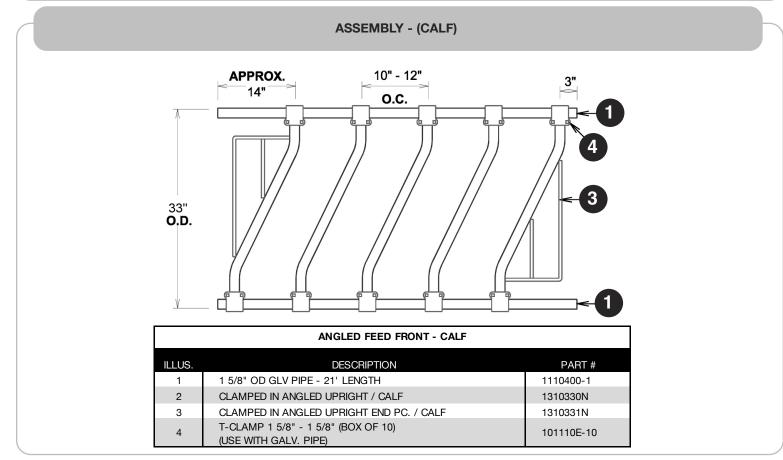


ANGLED FEED FRONT

CANARM[®]

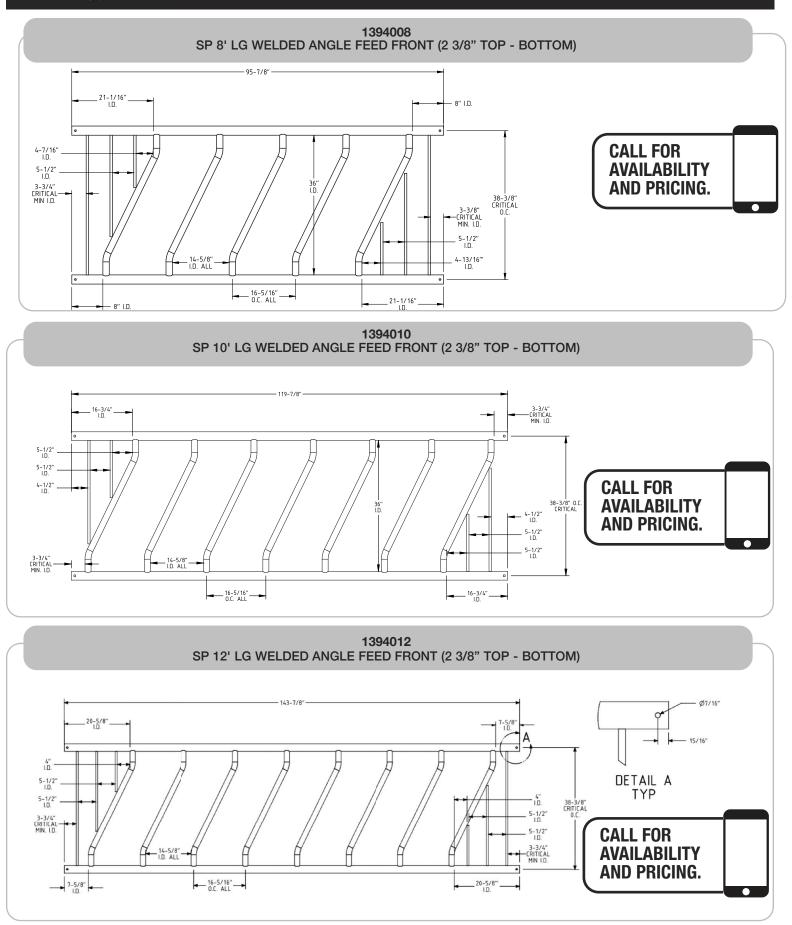
ASSEMBLY - (COW & HEIFER)





ANGLED FEED FRONT - WELDED

FEED FRONTS - 19 NOV/2022



CANARM[®]

AgSystems

CANARM F SEL FEE 3:(0) 8 CKING R $\left(\right)$ AgSystems ' Ε ESI S S

Double Stalls	(o.c.) Lo	Brisket Locator	Neckrail	Height	Height (Cow Side)	Cow Side	Feed Side	Lock
PENNING		-OR ANI	MALS UN	DER 200 L	USE CALF PENNING FOR ANIMALS UNDER 200 LBS. (See Calf Suites Section)	alf Suites S	ection)	
26"	4	40"-43"	39"-41"	35"	44"	10"	5"	Adj. Calf
27"	4	42"-45"	41"-43"	36"	46"	10"	5"	Adj. Calf
28"	4	44"-47"	43"-45"	37"	46"	12"	7"	Adj. Calf
30"	4	45"-48"	44"-46"	37"	48"	12"	7"	Adj. Calf
31"	4	47"-50"	46"-48"	40"	48"	12"	7"	Adj. Calf
32"	÷	49"-52"	47"-49"	42"	50"	15"	11"	Adj. SLF
33" 5	-ń	50"-53"	48"-50"	42"	50"	15"	11"	Adj. SLF
35" 5		52"-54"	50"-52"	43"	50"	15"	11"	Adj. SLF
36" 5	- A	52"-55"	54"-56"	43"	50"	15"	11"	Adj. SLF
37" 5	, 1	56"-59"	54"-56"	44"	52"	15"	11"	Adj. SLF
38" 5	\mathcal{A}	56"-59"	55"-58"	44"	52"	15"	11"	Adj. SLF
39" 5	121	56"-59"	55"-58"	45"	54"	15"	11"	Adj. SLF
40" 5	-	57"-60"	57"-59"	45"	54"	15"	11"	Adj. SLF
40" 5	12	58"-61"	57"-59"	46"	56"	15"	11"	Adj. SLF
42"	<u>م</u> ر	58"-62"	58"-61"	46"	56"	18"	14"	Adj. SLF
42"		58"-62"	59"-62"	46"	58"	19"	14"	Cow
44"	ó	59"-62"	59"-62"	47"	58"	19"	14"	Cow
44"	ک	59"-62"	60"-64"	47"	e0"	19"	14"	Cow
46"	ś	59"-62"	60"-64"	48"	e0"	19"	14"	Cow
46" (ۍ،	62"-65"	64"-68"	48"	e0"	19"	14"	Cow
46"	Ó	64"-67"	64"-68"	48"	61"	19"	14"	Cow
47"	ٯ	65"-68"	66"-70"	49"	61"	19"	14"	Cow
48" +		-10"	70"-72"	49"-51"	62"-63"	19"	14"	Cow
50"-52"		-10"	70"-72"	50"-52"	62"-63"	19"	14"	Cow

INSTALLATION GUIDELINES FOR FREESTALLS & SELF LOCKING FEED FRONTS

new recommendations for 1600 lb. + cows (must use 101169-10 clamp for 85" & 94" loops)

v = stall height from top of compressed bedding (or mat) to bottom of headrail vi = 1 1/2" space between curb and bottom pipe of SLF

iii = horizontal distance from rear of platform to bottom of brisket bracket

= horizontal distance from rear of platform to o.c. neckrail

.≥

GUIDELINES ONLY! MUST INSTALL FREESTALLS TO MATCH ANIMAL SIZE

58"-60"

94" loop* 85" loop

i = breeding age

= calving age

:=

58"-60"

Cows (std.) *Cows (std.)

1350

24 (ij)

23

21 22

www.canarm.com Subject to Change without notice.

Type of Self Lock

SELF LOCK FEED FRONTS

(vi) CURB HEIGHT

Height Total

Height Stall

<u>S</u>

Brisket Locator

Stall Width (o.c.)

FREESTALLS

PLATFORM LENGTH

Freestall

HEIFER SIZE & WEIGHT

Arch

Height To Top

Approx. Weight

Approx.

Of Back

(lps)

months

Age

100 150

Birth

- \sim ო 4 ß ശ \sim ω ი

4

200 275

4

400

4

350

49 ⁴9

500 550 600

\$

450

50" 50" 51" 51 " 52" 53" 55" 55" 55" 56" 56" 58" "09 "09 "09 09

700 750

10 ÷ 800 850 006 950

12 (j)

13 (j)

14 (j)

1010 1060 1120 1150 1190 1230 1270 1310

16

17

18 19 20

15 (i)

agsales@canarm.ca Printed in Canada

FEED FRONTS - 20 NOV/2022



ORDERING GUIDELINES

FEED FRONTS

1.	Order feed fronts	 Specify 28 1/2" spacing or 22 1/2" spacing. Cow is 41" high, and calf is 30" high.
2.	Order channel posts	 One more than number of sections (if in one row). Order extra posts if adding walk throughs in row.
3.	Order handles	- One for each run of SLFF (max 80' per handle).

OPTIONAL:

- 1. Order angle mount brackets one per channel post (tilt out self lock option).
- 2. Order end joiners if ending at a wall.

TO ORDER A SWINGING SLFF SECTION:

- 1. Order one of each SLFF swing ends (left and right).
- Order one 3/4" pin for hinge end.
 Order one 5/8" pin for latch end.
- 3. Order two bolt on hinge straps for walls and channel post.

ANGLED FEED FRONTS - COW

1. Order Uprights, T-clamps and end up-rights (c/w filler)

Example: 120" - (18" for start and finish) / (13" - 14" oc) = 7 openings

Parts needed: 6 uprights + 2 end uprights + 16 T-clamps

ANGLED FEED FRONTS - CALF

1. Order Uprights, T-clamps and end up-rights (c/w filler)

Example: 120" - (15" for start and finish) / (10" - 12" oc) = 9 openings

Parts needed: 8 uprights + 2 end uprights + 20 T-clamps

		COW			
		6'	8'	10'	
1110475-1	21' LG GALV. 2 3/8" PIPE	.6	.7	.9	
1310310	ANGLED UPRIGHT	3	4	6	Ι.
1310310E	ANGLED UPRIGHT END FILLER	2	2	2	
CL-90240043	T-CLAMP 2 3/8" x 1 5/8" 1 PC	10	12	16	

		CALF		
		6'	8'	10'
1110400-1	21' LG GALV. 1 5/8" PIPE	.6	.7	.9
1310330N	ANGLED UPRIGHT	4	6	8
1310331N	ANGLED UPRIGHT END FILLER	2	2	2
101110E-10	T-CLAMP (BOX OF 10)	1.2	1.6	2.0

[™]CANARM[®] AgSystems [™]